

| ISSN: 2582-7219 | <u>www.ijmrset.com</u> |

| Volume 3, Issue 11, November 2020 |

Synthesis and Characterization of Biocidal Studies of Some Hydrazones and Their Metal Chelates

Dr. Hariom Sharma

Associate Professor, Dept. of Chemistry, Govt. P.G. College Dholpur, Rajasthan, India

ABSTRACT: The development of novel compounds, hydrazones and their metal chelates has shown that they possess a wide variety of biological activities viz. antimicrobial, anticonvulsant, antidepressant, anti-inflammatory, analgesic, antiplatelet, antimalarial, anticancer, antifungal, antitubercular, antiviral, cardio protective etc., Hydrazones hydrazones and their metal chelates possess-NHN = CH- and constitute an important class of compounds for new drug development. A number of researchers have synthesized and evaluated the biological activities of hydrazones and their metal chelates . Hydrazones and their metal chelates related to ketones and aldehydes belong to a class of organic compounds with the structure, $R_1R_2C = NNH_2$. These compounds possess diverse biological and pharmacological properties such as antimicrobial, anti-inflammatory, analgesic, antifungal, anti-tubercular, antiviral, anticancer, antiplatelet, antimalarial, anticonvulsant, cardio protective, antihelmintic, antiprotozoal, anti-trypanosomal, antischistosomiasis etc. These compounds contain C = N bond, which is conjugated with a lone pair of electrons of the functional nitrogen atom. The nitrogen atoms of the hydrazones are nucleophilic and the carbon atom has both electrophilic and nucleophilic nature. The α -hydrogen of hydrazones is more potent than that of acidic ketones. The combination of hydrazones and their metal chelates with other functional group leads to compounds with unique physical and chemical character. Owing to their biological and pharmacological properties, they are considered important for the synthesis of heterocyclic compounds.

KEYWORDS: hydrazones, metal chelates, biocidal studies, synthesis, characterization, compounds, applications, future

I. INTRODUCTION

Many organic compounds react with metal ions and form colored precipitates or solutions. Hence, they are extensively used as analytical reagents, even though it is difficult to predict with certainity which organic compound is suitable for the analysis of a particular metal ion. Yoe gave a list of more than twenty ways in which they are used. [1,2] It has been observed that the reactivity of organic reagents with metal ions in the use of the former as analytical reagents requires the presence of certain acidic or basic groupings and coordinating atoms. The aim of research in this field [49,50] is the discovery of compounds possessing a high degree of selectivity and identification of the causes underlying such selectivity. While most of the reagents are not selective, various means are known where by the selectivity of a reagent may be improved. These include adjustment of the pH, [3,4]and the use of masking agents which form complexes with the interfering elements in the determination of the test ion. Within the organic reagent molecule, there is generally a single acidic or basic group, or a combination of these two, which is the key to the reactivity [47,48] of the reagent. Literature survey has revealed that organic compounds capable of forming chelates or inner complex salts give better results than those containing only acidic or basic groupings, in the field of inorganic analysis. [45,46]The element in the organic molecule through which the metal is bonded is generally oxygen or nitrogen, less usually it is sulphur. The oxygen containing groups most often met in organic reagents were -OH, -CHO, -COOH, >CO. The nitrogen containing groups (-NH2, =NH, heterocyclic N) met with in general functional groups are amines (usually aliphatic), heterocyclic rings (usually pyridine), oximes (in which bonding tends to be coordinated to the nitrogen instead of replacement of hydrogen) and azo groupings.[5,6] The aromatic orthohydroxy carbonyl compounds form stable six membered rings with the metal ions. Hydroxy carbonyl compounds derived from benzene and naphthalene, hydroxy quinones of naphthalene and anthracene series have been introduced as analytical reagents. It is observed, that in many cases the formation of a precipitate or a soluble colored product is dependent on the presence of definite atomic groupings.[43,44] Such compounds are therefore designated as metal binding groups with specific or selective action. But, it cannot be over looked that the reaction conditions play a definite role in this direction. Hence, proper choice of solvent and other factors are to be given equal importance. Organic compounds can undergo extensive alteration in their structure as a result of condensation and substitution reactions. These may bring in the useful changes in the reagent to make them better organic reagents. A survey of literature shows, that organic compounds containing a

International Journal Of Multidisciplinary Research In Science, Engineering and Technology (IJMRSET)



| ISSN: 2582-7219 | <u>www.ijmrset.com</u> |

| Volume 3, Issue 11, November 2020 |

phenolic or enolic group and a coordinating group containing nitrogen, [7,8] oxygen or sulphur forms a variety of complexes with different metal ions. It is found that -SH group of an organic compound exhibits a higher acidic character than similarly bound -OH group. Thio-keto group (>C=S) also plays an important role compared to its counterpart, keto group (>C=O) It is observed that aromatic compounds containing nitroso (-N=O) as well as phenolic - OH groups are also useful as analytical reagents. [41,42] It is clear from the above brief review presented, that many organic compounds containing acidic or basic groups, besides the coordinating groups form chelates easily and have been used extensively as analytical reagents. However, these investigations reveal that sensitivity and selectivity of the reagent should be established, even though a few general guidelines are available to predict the potentialities of a reagent for the said purpose. In view of large and varied demand for the new methods to determine the metal ions, under specific conditions, the search for new reagents is a continuous process. This exercise of finding new and novel reagents as well as methods for inorganic analysis has a special significance in these days in view of the alarming and complex problem of environmental pollution. [9,10] Isonicotinoylhydrazones of carbonyl compounds act as good analytical reagents, but they have not been fully exploited. Hence, in the present investigation a detailed study of these reagents has been made with a view to find out their potentialities in inorganic analysis. hydrazones and their metal chelates are usually named after the carbonyl compounds from which they are obtained. Isonicotinoyl hydrazones are the condensation products of isonicotinic acid hydrazide and the carbonyl compounds. [39,40]These isonicotinoyl hydrazones are prepared by refluxing a mixture of isonicotinicacidhydrazide and the desired carbonyl compound for 2-3 h in slightly alkaline medium. The compound usually crystallizes out on cooling. Many of physiologically active hydrazones find application5 in the treatment of diseases like tuberculosis, leprosy and mental disorders. hydrazones and their metal chelates also act as herbicides, insecticides, nematocides, rodenticides and plant growth regulators.[11,12] Isonicotinicacidhydrazide (INH) is an important antitubercular agent and has potential sites for formation of complexes with metal ions. It is also observed, that isonicotinoyl hydrazones and their metal complexes possess higher activity and lower resistivity to tuberculosis bacteria. These reagents, apart from those specified above are also potential analytical reagents for the determination of several metal ions by different physico-chemical techniques, of which the spectrophotometric determination occupies a special place. The analytical applications of hydrazones have reviewed. The latest review was published in this area on 1982. In this, the author reviewed the papers published on analytical potentialities of hydrazones and their metal chelates up to 1980. After 1980 so many researchers have worked on the analytical potentialities of hydrazones and their metal chelates. Hydrazones and their metal chelates have both analytical and biological applications, which attract so many researchers. [13,14]

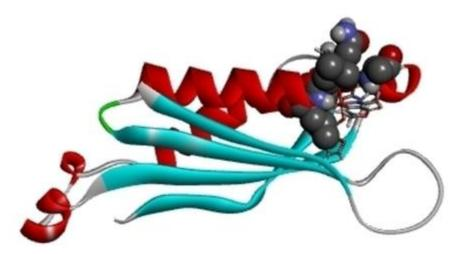
II. DISCUSSION

Homoleptic and heteroleptic hydrazones and their metal chelates from dehydroacetic acid and 2-furoic acid hydrazide, and 2,2'-bipyridine were synthesized [37,38]. [Cu(L)₂] and [Cu(L)(bipy)](CH₃COO) had the best antibacterial activities, MIC of 31.2 and 61.5 µg/ml against Staphylococcus aureus and Enterococcus faecalis respectively. Computational studies showed [Cu(L)(bipy)]·CH₃COO had the highest binding energy and interactions with one of the active sites of amino acid residue and possessed low energy gap and ability to donate electrons to electron-accepting species of biological targets. [35,36] Hydrazones and their metal chelates complexes of a hydrazone derived from 3-acetyl-2hydroxy-6-methyl-4H-pyran-4-one (dehydroacetic acid) and 2-furoic acid hydrazide, and their heteroleptic analogues with 2,2'-bipyridine were synthesized. [15,16]The complexes were characterized by spectroscopic methods (ESI-MS, IR and NMR), elemental analysis, magnetic susceptibility and molar conductance measurements. The homoleptic complexes adopted octahedral geometry, while the heteroleptic analogous had four-coordinate tetrahedral (Co and Cu complexes) and square-planar (Ni complex) geometries. The homoleptic complexes were non-electrolytes, while the heteroleptic complexes were 1:1 electrolytes in DMSO. [33,34]Antimicrobial experiments indicated that $[Cu(L)_2]$ and [Cu(L)(bipy)](CH₃COO) had the best antibacterial activities, with MIC of 31.2 and 61.5 µg/ml against Staphylococcus aureus ATCC 29213 and Enterococcus faecalis ATCC 29212, respectively. Molecular docking determined that [Cu(L)(bipy)]·CH₃COO had the highest binding energy and hydrogen bonding interactions with one of the active sites of amino acid residue (LEU73). Density functional theory (DFT) [17,18] calculations of the complexes revealed that [Cu(L)(bipy)]·CH₃COO possessed low energy gap, suggesting a higher activity and ability to donate electrons to electron-accepting species of biological targets.[31,32]



| ISSN: 2582-7219 | <u>www.ijmrset.com</u> |

| Volume 3, Issue 11, November 2020 |



III. RESULTS

Hydrazones and their metal chelates possess an azomethine –NHN=CH group and are considered as derivatives of aldehydes and ketones in which the oxygen atom has been replaced by the NNH2 functional group. These are widely studied molecules owing to their ease of preparation and diverse pharmacological potential. [29,30] This has led researchers to synthesize different heterocyclic compounds bearing Hydrazones and their metal chelates. Medicinal chemists across the world have done immense work on hydrazones and developed agents with better activity and low toxicity profiles. Following different synthetic protocols and through proper SAR studies differently substituted Hydrazones and their metal chelates have been developed and found to be active against different pharmcological targets. They are known to possess different biological activities viz. antimicrobial, antiinflammatory, anticancer, antimalarial etc. These observations have been guiding for the development of new Hydrazones and their metal chelates that possess varied biological activities. [19,20]

Hydrazones and their metal chelates are the basis for various analyses of ketones and aldehydes. For example, dinitrophenylhydrazine coated onto a silica sorbent is the basis of an adsorption cartridge. The hydrazones are then eluted and analyzed by HPLC using a UV detector.

The compound carbonyl cyanide-*p*-trifluoromethoxyphenylhydrazone (abbreviated as FCCP) is used to uncouple ATP synthesis and reduction of oxygen in oxidative phosphorylation in molecular biology.[27,28]

Hydrazones and their metal chelates are the basis of bioconjugation strategies.^{[6][7]} Hydrazone-based coupling methods are used in medical biotechnology to couple drugs to targeted antibodies (see ADC), e.g. antibodies against a certain type of cancer cell. The hydrazone-based bond is stable at neutral pH (in the blood), but is rapidly destroyed in the acidic environment of lysosomes of the cell. The drug is thereby released in the cell, where it exerts its function.^[8]

Hydrazones and their metal chelates are susceptible to hydrolysis:

 $R_2C = N - NR'_2 + H_2O \rightarrow R_2C = O + H_2N - NR'_2$

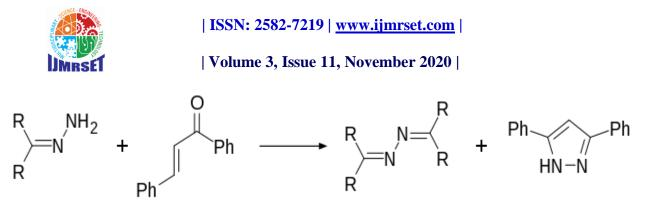
Alkyl hydrazones are 10²- to 10³-fold more sensitive to hydrolysis than analogous oximes.^[9]

When derived from hydrazine itself, hydrazones condense with a second equivalent of a carbonyl to give azines:^[10]

$$R_2C=N-NH_2 + R_2C=O \rightarrow R_2C=N-N=CR_2 + H_2O[21,22]$$

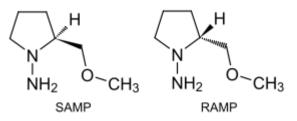
Hydrazones and their metal chelates are intermediates in the Wolff-Kishner reduction.

Hydrazones and their metal chelates are reactants in hydrazone iodination, the Shapiro reaction, and the Bamford-Stevens reaction to vinyl compounds. Hydrazones can also be synthesized by the Japp–Klingemann reaction[25,26] via β -keto-acids or β -keto-esters and aryl diazonium salts. Hydrazones are converted to azines when used in the preparation of 3,5-disubstituted 1*H*-pyrazoles,^[11] a reaction also well known using hydrazine hydrate.^{[12][13]} With a transition metal catalyst, hydrazones can serve as organometallic reagent surrogates to react with various electrophiles.^[14]



IV. CONCLUSIONS

Hydrazones and their metal chelates ^[15] the C=N bond can be hydrolysed, oxidised and reduced, the N–N bond can be reduced to the free amine. The carbon atom of the C=N bond can react with organometallic nucleophiles.[23,24]The alpha-hydrogen atom is more acidic by 10 orders of magnitude compared to the ketone and therefore more nucleophilic. Deprotonation with for instance LDA gives an azaenolate which can be alkylated by alkyl halides.^[16] Hydrazones and their metal chelates SAMP and RAMP function as chiral auxiliary.^{[17][18]}



REFERENCES

- Abdel-Wahab FB., Khidre ER. and Awad AEG. 2012, Regioselective synthesis and antimicrobial activities of some novel aryloxyacetic acid derivatives, Eur. J. Med. Chem., 50, 55-62.
- Abu-Surrah AS., Safieh KAA., Ahmadb IM., Abdalla MY., Ayoub MT., Qaroush AK., and Abu-Mahtheieh AM. 2010, New palladium (II) complexes bearing pyrazole-based Schiff base ligands:
- 3) Synthesis, characterization and cytotoxicity, Eur. J. Med. Chem., 45, 471-475.
- 4) Ajani OO., Obafemi CA., Nwinyi OC., and Akinpelu DA. 2010, Microwave assisted synthesis and antimicrobial activity of 2-quinoxalinone-3-hydrazone derivatives, Bioorg. Med. Chem., 18, 214-221.
- 5) Ali A., Fisara P., Freemont JA., Kyi S., Meyer AG., Andrew G., Riches A.G., Sargent RM., Sawutz DG., Turner KA., Winzenberg KN., and Yang Q. 2010, Discovery of ectoparasiticidal hydrazono-trifluoromethanesulfonanilides, Bioorg. Med. Chem. Lett., 20, 649-652.
- 6) Al-Said MS., Bashandy MS., Al-qasoumi SI., and Ghorab MM., 2011, Anti-breast cancer activity of some novel 1,2-dihydropyridine, thiophene and thiazole derivatives, Eur. J. Med. Chem., 46, 137-141.
- 7) Aponte JC., Vaisberg AJ., Castillo D., Gonzalez G., Estevez Y., Arevalo J., Quiliano M., Zimic M., Verastegui M., Malaga E., Juan RHG., Bustamante B., Tarleton RL., Wang Y., Franzblau SG., Pauli GF., Sauvain M., and Hammond GB., 2010, Trypanoside, antituberculosis, leishmanicidal, and cytotoxic activities of tetrahydrobenzothienopyrimidines, Bioorg. Med. Chem., 18, 2880-2886.
- Aslam MAS., Mahmood S., Shahid M Saeed A., and Iqbal J. 2011, Synthesis, biological assay in vitro and molecular docking studies of new Schiff base derivatives as potential urease inhibitors, Eur. J. Med. Chem., 46, 5473-5479.
- 9) Belskaya NP., Dehaen W., and Bakulev VA. 2010, Synthesis and properties of hydrazones bearing amide, thioamide and amidine functions, ARKIVOC, 1, 275-332.
- Caputto ME., Fabian LE., Benitez D., Merlinoz A., Rios N., Cerecetto H., Moltrasio GY., Moglioni AG., Gonzalez, M., and Finkielsztein LM., 2011, Thiosemicarbazones derived from 1-indanones as new anti-Trypanosoma cruzi agents, Bioorg. Med. Chem., 19, 6818-6826.
- 11) Catto M., Aliano R., Carotti A., Cellamare S., Palluotto F., Purgatorio R., Stradis A.D., and Campagna F., 2010, Design, synthesis and biological evaluation of indane-2-arylhydrazinylmethylene-1,3-diones and indol aryldiazenylmethylene-3-ones as β-amyloid aggregation inhibitors, Eur. J. Med. Chem., 45, 1359-136.
- 12) Corey EJ., and Enders D., 1976, Applications of N,N-dimethylhydrazones to synthesis. cally selective C C bond formation, oxidative hydrolysis to carbonyl compounds, Tetrahedron Lett., 17, 3-6.
- 13) Corey EJ., and Enders D., 1976, Synthetic routes to polyfunctional molecules via metallated N,N-dimethylhydrazones, Tetrahedron Lett., 17, 11-14.

International Journal Of Multidisciplinary Research In Science, Engineering and Technology (IJMRSET)



| ISSN: 2582-7219 | <u>www.ijmrset.com</u> |

| Volume 3, Issue 11, November 2020 |

- 14) Cui Z., Li Y., Ling Y., Huang J., Cui J., Wang R., and Yang X., 2010, New class of potent antitumor acylhydrazone derivatives containing furan, Eur. J. Med. Chem., 45, 5576-5584.
- 15) de Oliveira KN., Costa P., Santin JR., Mazzambani L., Burger C., Mora C., Nunes RJ., and de-Souza MM., 2011, Synthesis and antidepressant-like activity evaluation of sulphonamides and sulphonyl-hydrazones, Bioorg. Med. Chem., 19, 4295-4306.
- 16) Edrees MM., Farghaly TA., El-Hag, AAF., Abdalla, M.M., 2010, Antimicrobial, antitumor and 5 α-reductase inhibitor activities of some hydrazonoyl substituted pyrimidinones, Eur. J. Med. Chem., 45, 5702-5707.
- 17) Effenberger K., Breyer S. and Schobert R. 2010, Modulation of doxorubicin activity in cancer cells by conjugation with fatty acyl and terpenyl hydrazones, Eur. J. Med. Chem., 45, 1947-1954.
- 18) El-Nakkady SS., Hanna MM., Roaiah HM., and Ghannam IAY., 2012, Synthesis, molecular docking study and antitumor activity of novel 2-phenylindole derivatives, Eur. J. Med. Chem., 47, 387-398.
- 19) El-Sabbagh OI., Shabaan MA., Kadry HH. and Al-Din ES. 2010, New octahydroquinazoline derivatives: Synthesis and hypotensive activity, Eur. J. Med. Chem., 45, 5390-5396.
- 20) El-Sayed MAA., Abdel-Aziz NI., Abdel-Aziz NAM., El-Azab AS., Asiri YA. and Tahir KEHE. 2011, Design, synthesis, and biological evaluation of substituted hydrazone and pyrazole derivatives as selective COX-2 inhibitors, molecular docking study, Bioorg. Med. Chem., 19, 3416-3424.
- Eswaran S., Adhikari AV., Chowdhury IH., Pal, NK. and Thomas KD. 2010, New quinoline derivatives: Synthesis and investigation of antibacterial and antituberculosis properties, Eur. J. Med. Chem., 45, 3374-3383.
- 22) Fan CD., Su H., Zhao J., Zhao BX., Zhang SL. and Miao JY. 2010, A novel copper complex of salicylaldehyde pyrazole hydrazone induces apoptosis through up-regulating integrin β-4 in H322 lung carcinoma cells, Eur. J. Med. Chem., 45, 1438-1446.
- 23) Gage JL., Onrust R., Johnston D., Osnowski A., MacDonald W., Mitchell L., Urogdi L., Rohde A., Harbol K., Gragerov, S., Dorman G., Wheeler T., Florio V., and Cutshall NS., 2011, N-Acylhydrazones as inhibitors of PDE10A, Bioorg. Med. Chem. Lett., 21, 4155-4159.
- 24) Gouda MA., Berghot MA., Shoeib AI., and Khalil MA. 2010, Synthesis and antimicrobial of new anthraquinone derivatives incorporating pyrazole moiety, Eur. J. Med. Chem., 45, 1843-1848.
- 25) Govindasami T., Pandey A., Palanivelu N., and Pandey A., 2011, Synthesis, characterization and antibacterial activity of biologically important vanillin related hydrazone derivatives, Int. J. Org. Chem., 1, 71-77.
- 26) Hassan GS., Kadry HH., Abou-Seri SM., Ali, MM., and Mahmoud AEE., 2011, Synthesis and in vitro cytotoxic activity of novel pyrazolo[3,4-d]pyrimidines and related pyrazole hydrazones toward breast adenocarcinoma MCF-7 cell line, Bioorg. Med. Chem., 19, 6808-6817.
- 27) Hayat F., Salahuddin A., Zargan J. and Azam A. 2010, Synthesis, characterization, antiamoebic activity and cytotoxicity of novel 2-(quinolin-8-yloxy) acetohydrazones and their cyclized products (1,2,3-thiadiazole and 1,2,3-selenadiazole derivatives), Eur. J. Med. Chem., 45, 6127-6134.
- 28) Hernandez P., Cabrera M., Lavaggi ML., Celano L., Tiscornia I., da Costa TR., Thomson L., Bollati-Fogolin M., Miranda ALP., Lima LM., Barreirod E.J., Gonzalezd M. and Cerecettod H. 2012, Discovery of new orally effective analgesic and anti-inflammatory hybrid furoxanyl N-acylhydrazone derivatives, Bioorg. Med. Chem., 20, 2158-2171.
- Isloor AM., Kalluraya B., and Pai KS., 2010, Synthesis, characterization and biological activities of some new benzo[b] thiophene derivatives, Eur. J. Med. Chem., 45, 825-830.
- 30) Jin CAY., Tan Z., He M., Tian B., Tang S., Hewlett, I., Yang, M., 2010, SAR and molecular mechanism study of novel acylhydrazone compounds targeting HIV-1, Bioorg. Med. Chem., 18, 2135-2140.
- 31) Jordao AK., Sathler PC., Ferreira VF., Campos VR., de Souza MCBV., Castro HC, H.C., Lannes A., Lourenco A., Rodrigues CR., Bello ML., Lourenco MCS., Carvalho GSL., Almeida MCB. and Cunha AC. 2011, Synthesis, antitubercular activity, and SAR study of N-substitutedphenylamino-5-methyl-1H-1,2,3-triazole-4carbohydrazides, Bioorg. Med. Chem., 19, 5605-5611.
- 32) Jubie S., Meena S., Ramasheshu KV., Jawahar N. and Vijaykumar S. 2010, Synthesis and biological evaluation of some hydrazones and carbazones of indane 1,3-dione, Ind. J. Chem., 49B,1261-1263.
- 33) Kaushik D., Khan SA., Chawla G. and Kumar S. 2010, N'-[(5-chloro-3-methyl-1-phenyl-1H-pyrazol-4-yl) methylene] 2/4-substituted hydrazides: Synthesis and anticonvulsant activity, Eur. J. Med. Chem., 45, 3943-3949.
- 34) Kendall JD., Giddens AC., Tsang KY., Frederick R., Marshall ES., Singh R., Lill CL., Lee WJ., Kolekar S., Chao M., Malik A., Yu S., Chaussade C., Buchanan C., Rewcastle GW., Baguley BC., Flanagan JU., Jamieson SMF. and Denny WA. 2012, Shepherd, P.R., Novel pyrazolo[1,5-a] pyridines as p110α-selective PI3 kinase inhibitors: Exploring the benzenesulfonohydrazide SAR, Bioorg. Med. Chem., 20, 58-68.
- 35) Kumar D., Judge, V., Narang R., Sangwan S., Clercq DE., Balzarini J., and Narasimhan B., 2010, Benzylidene/2chlorobenzylidene hydrazides: Synthesis, antimicrobial activity, QSAR studies and antiviral evaluation, Eur. J. Med. Chem., 45, 2806-2816.

International Journal Of Multidisciplinary Research In Science, Engineering and Technology (IJMRSET)



| ISSN: 2582-7219 | <u>www.ijmrset.com</u> |

| Volume 3, Issue 11, November 2020 |

- 36) Kumar D., Kumar NM., Ghosh S. and Shah K. 2012, Novel bis(indolyl)hydrazide-hydrazones as potent cytotoxic agents, Bioorg. Med. Chem. Lett., 22, 212-215.
- 37) Lee YJ., Jeong WK., Shin S., Lee UJ. and Kim Y. 2012, Discovery of novel selective inhibitors of Staphylococcus aureus β-ketoacyl acyl carrier protein synthase III, Eur. J. Med. Chem., 47, 261-269.
- 38) Maguene GM., Jakhlal J., Ladyman M., Vallin A., Ralambomanana DA., Bousquet T., Maugein J., Lebibi J., and Pelinski L., 2011, Synthesis and antimycobacterial activity of a series of ferrocenyl derivatives, Eur. J. Med. Chem., 46, 31-38.
- 39) Mahajan A., Kremer L., Louw S., Gueradel Y., Chibale, K., and Biot C., 2011, Synthesis and in vitro antitubercular activity of ferrocene-based hydrazones, Bioorg. Med. Chem. Lett., 21, 2866-2868.
- 40) Moldovan CM., Oniga O., Parvu A., Tiperciuc B., Verite P., Pirnau A., Bojit OCM. and Pop R. 2011, Synthesis and antiinflammatory evaluation of some new acyl-hydrazones bearing 2-aryl-thiazole,
- 41) Eur. J. Med. Chem., 46, 526-534.
- 42) Musad EA., Mohamed R., Saeed BA., Vishwanath BS. and Rai KML. 2011, Synthesis and evaluation of antioxidant and antibacterial activities of new substituted bis(1,3,4-oxadiazoles), 3,5-bis(substituted) pyrazoles and isoxazoles, Bioorg. Med. Chem. Lett., 21, 3536–3540.
- 43) Ozdemir A., Turan-Zitouni G., Kaplanciklia AZ., Iscan G., Khan S. and Demirci F. 2010, Synthesis and the selective antifungal activity of 5,6,7,8-tetrahydroimidazo[1,2-a]pyridine derivatives, Eur. J. Med. Chem., 45, 2080-2084.
- 44) Ozkay Y., Tunali Y., Karaca H. and Isikdag I. 2010, Antimicrobial activity and a SAR study of some novel benzimidazole derivatives bearing hydrazone moiety, Eur. J. Med. Chem., 45, 3293-3298.
- 45) Pavan FR., Maia PIS., Leite SRA., Deflon VM., Batista AA., Sato DN., Franzblau S.G. and Leite CQF. 2010, Thiosemicarbazones, semicarbazones, dithiocarbazates and hydrazide/ hydrazones: Anti-Mycobacterium tuberculosis activity and cytotoxicity, Eur. J. Med. Chem., 45, 1898-1905.
- 46) Raja AS., Agarwal AK., Mahajan N., Pandeya, SN. and Ananthan A. 2010, Antibacterial and antitubercular activity of some diphenyl hydrazone and semicarbazone, Ind. J. Chem., 49B, 1384-1388.
- 47) Rajitha G., Saideepa N., Praneetha P., 2011, Synthesis and evaluation of N-(α-benzamidocinnamoyl)aryl hydrazone derivative for anti-inflammatory and antioxidant activities, Ind. J. Chem., 50B, 729-733.
- 48) Rane RA., and Telvekar VN.,2010 Synthesis and evaluation of novel chloropyrrole molecules designed by molecular hybridization of common pharmacophores as potential antimicrobial agents, Bioorg. Med. Chem. Lett., 20, 5681–5685.
- 49) Rasras MJA., Al-Tel HT., Al-Aboudi FA. and Al-Qawasmeh AR., 2010, Synthesis and antimicrobial activity of cholic acid hydrazone analogues, Eur. J. Med. Chem., 45, 2307-2313.
- 50) Rollas S., and Kucukguzel SG., 2007, Biological Activities of Hydrazone Derivatives. Molecules, 12, 1910-1939.